

@

PSk2-7 C-SJ8-30

Solar Submersible Pump System for 6" wells

System Overview

 $\begin{array}{ccc} \mbox{Head} & \mbox{max. 160 m} \\ \mbox{Flow rate} & \mbox{max. 13 m}^{3}/h \end{array}$

Technical Data

Controller PSk2-7

- High efficiency solar pump controller
- Hybrid power (solar / grid / generator) support with LORENTZ SmartSolution
- Inputs for water meter, pressure sensors, digital switches
- Simple configuration with LORENTZ PumpScanner Android™App
- Onboard data logging and system monitoring
- Inbuilt applications for constant pressure, constant flow and daily amount
- Integrated Sun Sensor
- Active temperature management
- Integrated MPPT (Maximum Power Point Tracking)

 Power
 max. 8.0 kW

 Input voltage
 max. 850 V

 Optimum Vmp**
 > 575 V

 Motor current
 max. 13 A

 Efficiency
 max. 98 %

 Ambient temp.
 -30...50 °C

 Enclosure class
 IP54

Motor AC DRIVE SUB 6" 5.5kW

- · Highly efficient 3-phase AC motor
- Frequency: 30...54 Hz
- Premium materials, stainless steel: AISI 304
- · No electronics in the motor

 Efficiency
 max. 85 %

 Motor speed
 1,710...3,080 rpm

 Power factor
 0.88

 Insulation class
 F

 Enclosure class
 IP68

 Submersion
 max. 150 m

Pump End PE C-SJ8-30

- Non-return valve
- Premium materials, stainless steel: AISI 304
- Centrifugal pump

Efficiency max. 56 %

Pump Unit PUk2-7 C-SJ8-30 (Motor, Pump End)

Borehole diameter min. 6,0 in Water temperature max. 30 $^{\circ}$ C****

Standards



2006/42/EC, 2004/108/EC, 2006/95/EC

IEC/EN 61702:1995, IEC/EN 62253 Ed.1

The logos shown reflect the approvals that have been granted for this product family. Products are ordered and supplied with the approvals specific to the market requirements.

**Vmp: MPP-voltage under Standard Test Conditions (STC): 1000 W/m² solar irradiance, 25 °C cell temperature





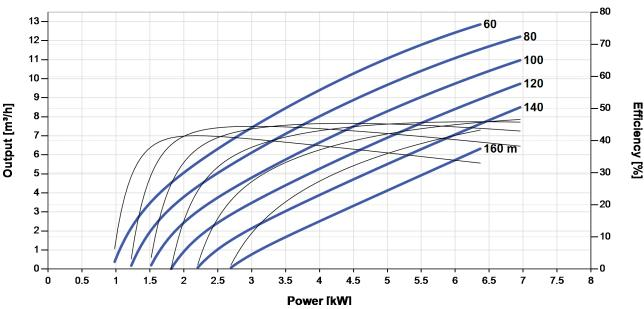
^{****}Special solutions available for >30 °C, please consult your distributor



PSk2-7 C-SJ8-30

Solar Submersible Pump System for 6" wells

Pump Chart Vmp* > 575 V

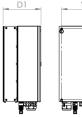


Dimensions and Weights

Controller

H = 500 mm H1 = 450 mm H2 = 421 mm W1 = 320 mm W2 = 290 mm D = 9.0 mm D1 = 226 mm

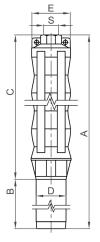






Pump Unit

A = 2,250 mm B = 750 mm C = 1,500 mm D = 143 mm E = 98 mmS = 2 in



	Net weight
Controller	18 kg
Pump Unit	67 kg
Motor	48 kg
Pump End	19 kg

^{*}Vmp: MPP-voltage under Standard Test Conditions (STC): 1000 W/m² solar irradiance, 25 °C cell temperature

BERNT LORENTZ GmbH

Siebenstuecken 24, 24558 Henstedt-Ulzburg, Germany, Tel +49 (0)4193 8806-700, www.lorentz.de



